LORA

lampshade | user guide



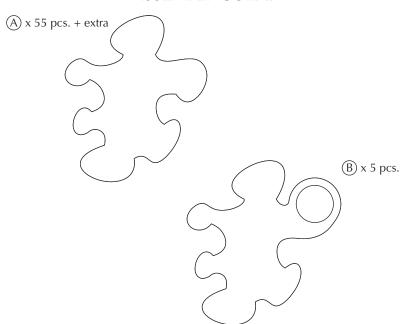




DESIGNED BY LORENZO RADAELLI

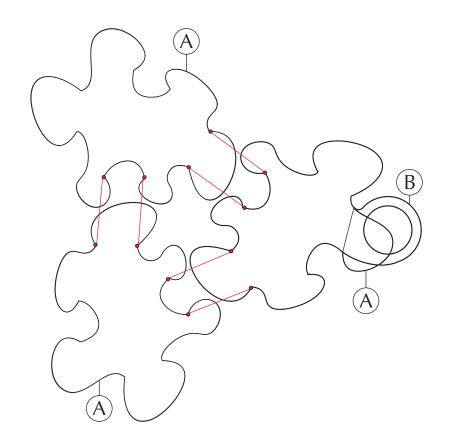
"Explore the pattern and discover new shapes that will lead your thoughts to flower fields. "


ASSEMBLY GUIDE




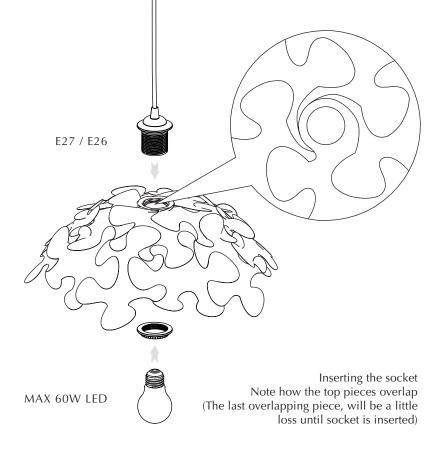


Find assembly videos by using the QR code or by going online at our website **umage.com/instructions**

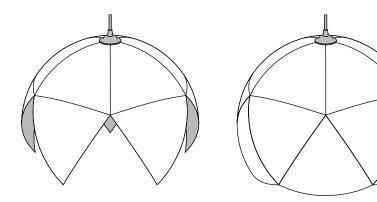




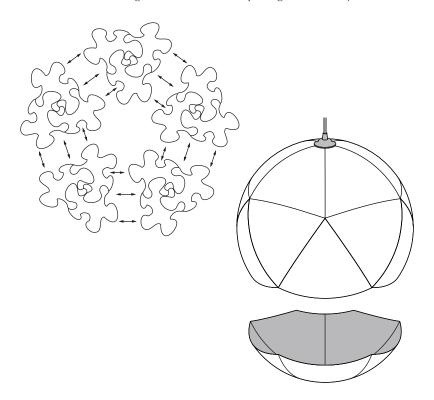


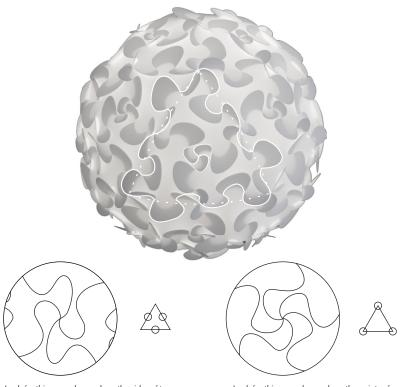


Assembling the tringales in the order as shown



Assembling the bottom and completing the assembly





Look for this wave shape where the sides of two triangles meet

Look for this ower shape where the points of five triangles come together



FOLLOW US ON SOCIAL MEDIA



@umagedesign | #umagedesign | umage.com







