Assembly instruction | Wooden base with metal cross

2

distributed by blatt

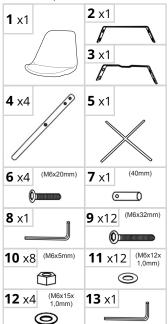


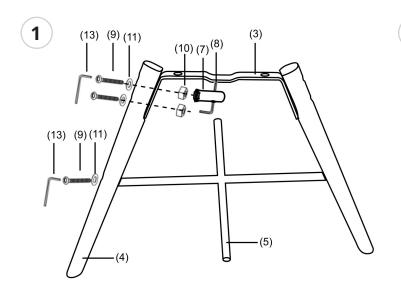


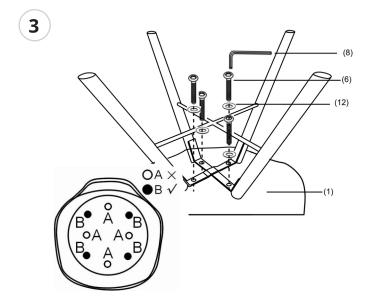


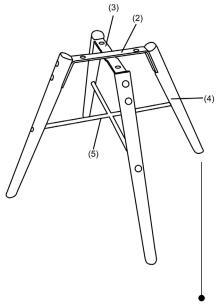


Included parts









After leg completely assembled, please be sure to put the leg on the flat floor or glass platform to check if the leg is assembled well of not. If only 2 pcs of le touched the floor, please according to the photo showed and use your hand to adjust the leg which touched the floor and to make sure 4 pcs legs at the same level

Notes

